SANT NIRANKARI PUBLIC SCHOOL, TILAK NAGAR

HOLIDAYS HOMEWORK CLASS – <u>PRE-PRIMARY</u>

SESSION: 2024-25

(SUMMER BREAK :- 20.05.2024-02.07.2024)



Summer, summer, I'm so glad you're here!

Summer, summer, Let's give a cheer!

Summer, summer, I'll meet you at the park

Summer, summer, Let's stay up till dark!

Dear Parents,

★ It's Summer time, when students can relax and enjoy their free time. It is a time to catch up on rest, spend time with family and friends, explore new hobbies and visit new places. Summer vacation brings a lot of fond memories.
★ These vacations are the most fun period of the year.

As the school closes for summer break we have planned some activities for your child to enhance his / her learning skills in a fun filled way.

HOLISTIC DEVELOPMENT

It is very important for the holistic development of the child to learn and implement some casic etiquettes and manners in their day to day life. Kindly help your ward in learning basic things during the vacations that can assist our little students in their overall PHYSICAL AND MENTAL DEVELOPMENT and make them independent.

- Brush your teeth twice a day.
- Take bath regularly.
- Wash your hand before and After every meal.
- ★ Trim your nails regularly.
- Learn how to zip your school bag.
 - Learn how to button and unbutton the shirt.

- Learn taking self-care while using the washroom.
- Learn how to wear shoes and socks.

Politeness is the flower of humanity.

Kindly help your child to inculcate good habits and teach them to be polite and respectful:

- Always teach them to greet all elders in the morning.
- Use magic words like: SORRY, THANK YOU, PLEASE, WELCOME AND EXCUSE ME.
- Learn to listen.
- Let them take their own plates after every meal.
- Learn to listen patiently.

LIFE SKILLS

To develop "fine motor skills" let your child indulges in activities like:

- Turing the pages of book.
- Pasting and gluing.
- Eating with a fork or spoon.
- Mashing Potatoes.
- Shelling out Peas.
- Peeling fruit like banana.
- Settling the table.
- Turing the door knobs.
- Opening and closing of zippers
- Opening and closing of bottle cap / tiffin lid.

FATHER'S DAY CRAFT AND MAKE THEM FEEL SPECIAL.....

On father's day i.e. 18th June 2024 make your father feel very special by doing simple craft work with the help of your mother / sibling and click beautiful photographs and send it to your class teacher. Sharing below some craft samples.







Make any one craft as per your choice and click the pictures with your dad and send the same to your class teacher.

INTERNATIONAL YOGA DAY (21ST JUNE 2024)

Yoga Day celebrations aim to create awareness about the holistic nature of yoga and encourage people to incorporate it into their daily lives for enhanced well-being.

Make your ward practice some simple yoga asana and encourage them to do the same on regular basis. Educate them about the benefits of yoga in daily life. Click the picture and share it with the class teacher.

THINGS TO DO

1. Phonic sounds

https://youtu.be/R2frjzrC5Jg?si=ruTfmNQEmXruereC

√2. Rhyme's

Clap your hands

https://youtu.be/tWe93wO0VmE?feature=shared

पतंग

https://youtu.be/kuolLs9Y0IU?feature=shared

3. Audio book

https://youtu.be/1ZS2EgtPWUI?feature=shared

4. Independent me

Help your parents in clearing the table after every meal.


(Please take pictures of your child doing the task)


FUN WITH ACTIVITIES

t's time for fun filled activities so let's enjoy the summer time with some earning and enhance our gross and fine motor skills.

MATH'S ACTIVITIES

. Join the dots and do earbuds print in it:






<u></u>

3. CIRCLE AND COLOR THE CORRECT LETTER:

☆



PAPER CRAFT MAKE BEAUTIFUL CRAFT WITH PAPER PLATES:

<u></u>



MAKE A SEPARATE NOTEBOOK (3 IN 1) AND DO THE FOLLOWING WORK IN IT: COVER IT WITH PINK SHEET

- PRACTICE THREE LETTER WORDS DONE IN CLASS.
- WRITTEN PRACTICE OF NUMBERS 1 TO 50(2 TIMES)
- PRACTIVE SWAR (2 TIMES)
- Do dictation 10 times (vowel a three letter words)
- Do reading practice in English and Hindi

MATHS'S BOOK (STEP BY STEP)

Complete page no 26 to 41

ANOTE: Make a handmade Folder and put all the worksheets in it.



#STAY SAFE

#HAPPY HOLIDAYS

The School will reopen on 03.07.2024 (Wednesday)